QNAP

• 0

HBS 3 v.14

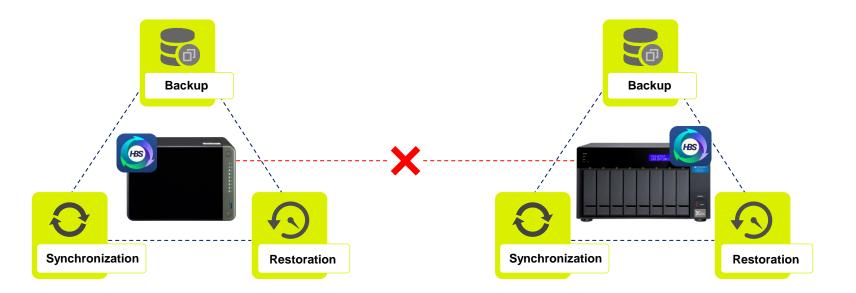
HBS

Backup job automation and comprehensive job history for extensive storage applications

Backup job automation only supported local NAS on HBS 3 v13

HBS 3 provides "run once after job" function that customer can set tasks and schedules according to their needs, then the workflow will be automatically executed.

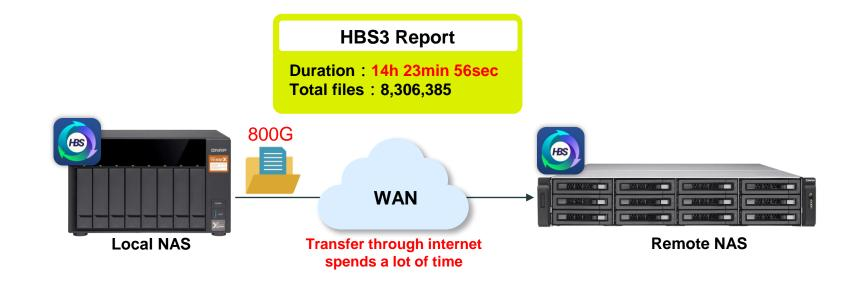
But this function only supported local NAS on HBS3 v13. You cannot link tasks between NAS.



Big data migration to remote NAS taking too much time when syncing data to remote directly

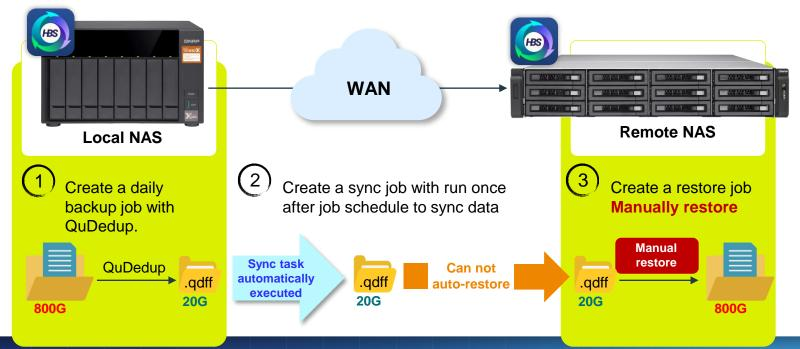
Problems when IT staff migrating big data

A service provider generated millions of files every day in their environments and the size is almost 800GB. The user want to sync the data to remote NAS through Internet, but it is time consuming thus affecting daily operations



Customer solved the time issue by using the "run once after job" function, but this function only supported jobs on local NAS

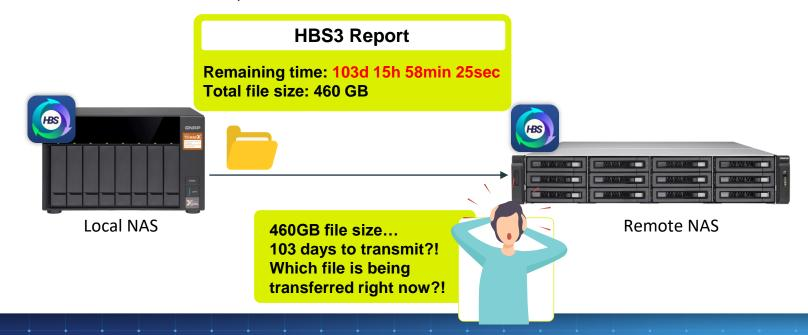
The customer created a daily backup job with QudDedup function and successfully dedup'd the data from 800GB to 20GB. And then a sync job is created with "Run once after job" schedule to sync 20GB data to remote NAS. Although some time is saved with job auto execution, he still needs to restore the data on remote NAS by himself.



When the backup task is running, it is impossible to know which file is being transferred and the current transfer speed

IT staff want to know the current task status

During the task, sometimes the estimated remaining time provided by HBS 3 is super long. Although it should return to normal shortly, it is still quite surprising to see it. More detailed information could be provided, such as the file being transferred, its size, current transfer speed, etc.



Each file backup result must be recorded to maintain a proper audit trail

When error or warning messages are shown on HBS 3 dashboard, the auditor will ask IT whether these abnormal states are recorded, and the reason for the abnormal backup task.

Therefore, IT needs to download the HBS 3 syslog, find the entry one by one in the syslog, and then reply to the auditor. It takes a lot of time, and sometimes it may not be found.



QNAP

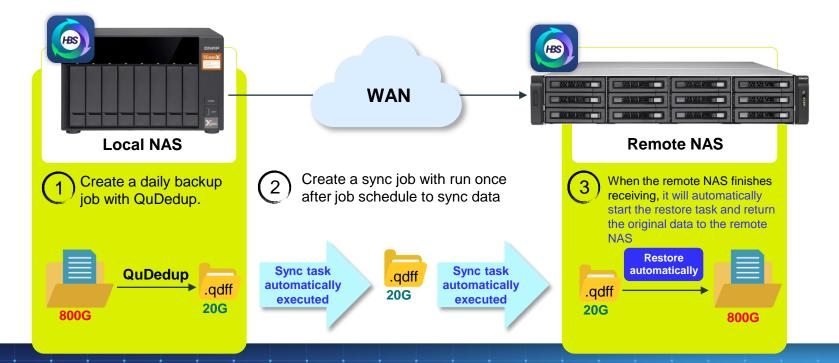
• 0

Meet HBS v14

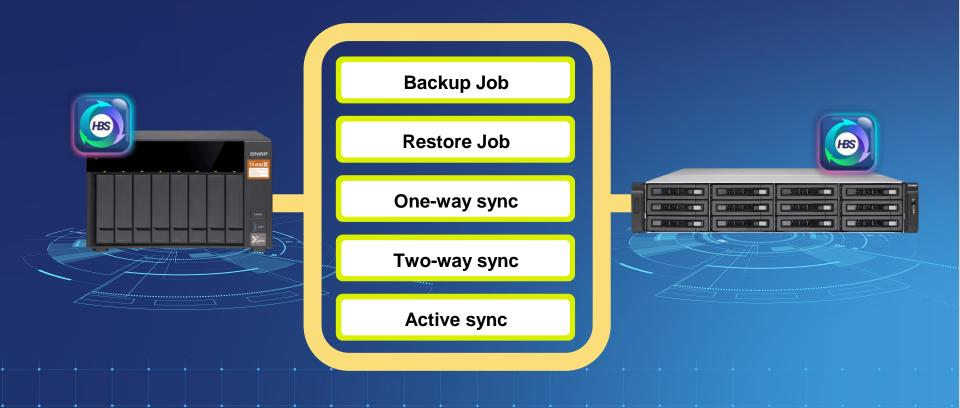
HBS

Tasks are continuously executed between NAS to help IT automate the backup/file transfer process

With backup process automation, when the first scheduled task ends, linked subsequent tasks will be triggered for execution until the entire process is completed. The automated process helps IT staff easily back up/move massive data.



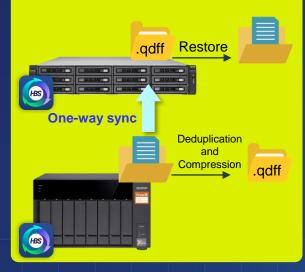
Chain any tasks in sequence across NAS, and let the workflow automatically carries out



Versatile situations to configure your tasks and let the workflow automatically carries out

Big Data Migration

Lots of data dedup'd on local NAS and sync the data after. Finally, restore on remote NAS automatically



Backup to external device(USB)

Back up the data to remote NAS and back up the data to external device after

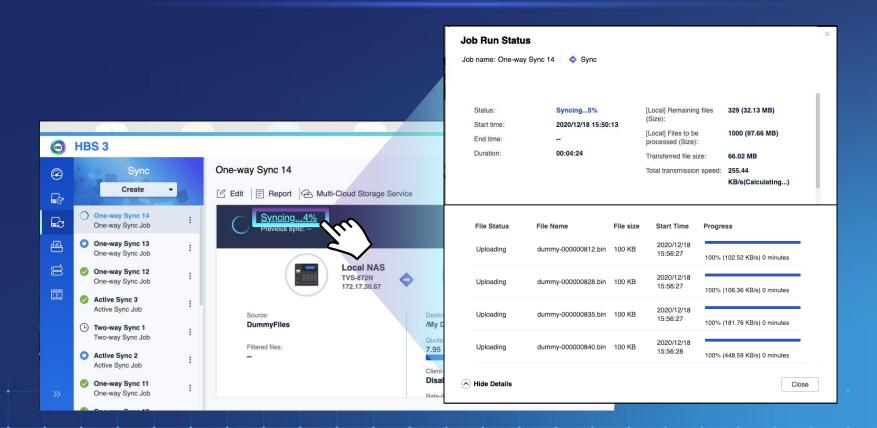
Backup/Sync

Data migration after archiving to cloud

Data migrate to data center and archive to cloud service provider (CSP) after



When job is running, click the status message to view the execution status and file status



When a job finishes, you can view the summary of the current backup task report

Report							
Job Name Job Hist	Settings						
JOD HIST	ory Logs						
Runs	Start Time	Processed Files	Total Transferred Size	Status	Action		
2	2020/10/15 17:27:53		0 B	Success			
1	2020/10/14 11:25:23	9	19.06 KB	Success	(U, I)		
					\checkmark		
					Close		
					Cidse		

٦	Task Information							
J	Job name : Backup 1 🔷 Backup (Task : No.2)							
Ē								
	Status :	Successful	Skipped files :	2				
L	Started Time :	2020/01/03 09:20	Unchange files :	2				
l	End Time :	2020/01/03 10:20	To be update files :	21 (3.45MB)				
L	Duration :	2 minutes	Processed files :	21 (3.45MB)				
L	Total files :	30 (6.34 MB) 🗐	Transferred files :	21 (3.45MB)				
L	Filter files :	2 💭	Final transmission speed :	4.34 MB/s				
L	Estimate RTO :	1d 3h 20min	Data reduction rate :	23%				
	Estimate RPO :	1d 3h 20min	Data reduction rate :	23%				

Close

×

Each file has a transfer record: if the file transfer is abnormal, there is a record to follow

Image: Section processed Files Action 2 2020/10/15 17:27:53 - 0 8 1 2020/10/14 11:25:23 9 19.06 KB Success
Job History Logs Runs Start Time Processed Files Total Transferred Size Status Action 2 2020/10/15 17:27:53 - 0.8 Success Image: Comparison of the status of the stat
Runs Start Time Processed Files Total Transferred Size Status Action 2 2020/10/15 17:27:53 0 B Success 1 2020/10/14 11:25:23 9 19:06 KB Success (g
Runs Start Time Processed Files Total Transferred Size Status Action 2 2020/10/15 17:27:53 - 0 B Success 1 2020/10/14 11:25:23 9 19:06 KB Success
2 2020/10/15 17:27:53 0 B Success I 1 2 2020/10/14 11:25:23 9 19:06 KB Success I 1 1 1 1 1 1 1
1 2020/10/14 11:25:23 9 19:06 KB Success
Ciose
Close
Ciose
Ciose
• <u>Filtered files:</u> Calculate the number of
files with filters set by the user.
Skipped files: Calculate the number of files that the system skipped uploading
due to some errors.

Name Size Status		Date&Time	Notes	
/qmail.png	10B	Upload	2020/07/22 03:51:56	Cannot write property.
/www.jpg	10B	Download	2020/07/22 03:51:56	
good.doc	10B	Upload	2020/07/22 03:51:56	
/oed.doc	10B	Download	2020/07/22 03:51:56	
/gwod.doc	10B	Upload	2020/07/22 03:51:56	
/gooed.doc	10B	Local	2020/07/22 03:51:56	
/target.db-shm 5MB Upload		2020/07/22 03:51:56		

<u>Notes:</u> If the file has been uploaded or downloaded but incomplete, write the reason in the block.

[Job name] Files that Were Filtered or Skipped

Job Name Transferred files list

Name	Size	Status	Reason	Date&Time
/qmail.png	10B	Skipped	IO error	2020/07/22 03:51:56
/www.jpg	10B	Skipped	Permission denied	2020/07/22 03:51:56
good.doc	10B	Skipped	Rejected by the cloud	2020/07/22 03:51:56
/oed.doc	10B	Skipped	User-defined filtered files, hidden files, and symbolic links.	2020/07/22 03:51:56
/gwod.doc	10B	Skipped	User-defined conflict policy setting	2020/07/22 03:51:56
/gooed.doc	10B	Filtered	Authentication error	2020/07/22 03:51:56
/target.db-shm	5MB	Filtered	Insufficient storage space	2020/07/22 03:51:56

Total files: 14 Filtered files: 8 Skipped files

To avoid the log occupying all storage space, set the time limit of log keeping in Settings

							Set Rules to Manage Filtered and Skipped File History Delete logs from the database when the following events occur :
							Delete records older than this number of most recent runs:
Report					X		☑ Delete records for runs executed more than this amount of time ago: 6 ∨ 月 ∨
	ackup 5sf_Clone 💠 B	Backup			Settings	\sim	
Job History	Logs				<u> </u>		Delete all file logs
Runs S	Start Time	Processed Files	Total Transferred Size	Status	Action		
2 2	020/10/15 17:27:53		0 B	Success	≜ ↓		
1 2	020/10/14 11:25:23	9	19.06 KB	Success	≜ Ł		
							套 用 關閉
					Close		

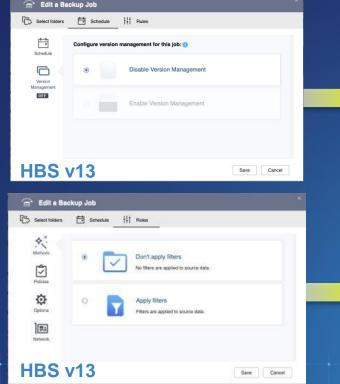
設定

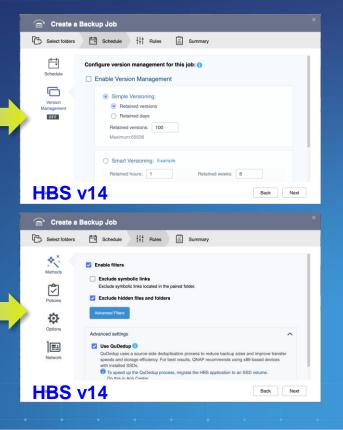


HBS 3 user interfacing fine-tune

1. The refreshed UI design creates a smooth and clean setting

2. The filter options frequently used by users are directly displayed on the Rules page, and the easy-to-use Advanced filters button creates an integrated and structured setting process.





QNAP

• 0

HBS 3 v.14

Backup job automation and comprehensive job history for extensive storage applications

Copyright © 2020 QNAP Systems, Inc. All rights reserved. QNAP® and other names of QNAP Products are proprietary marks or registered trademarks of QNAP Systems, Inc. Other products and company names mentioned herein are trademarks of their respective holders.

erreparter